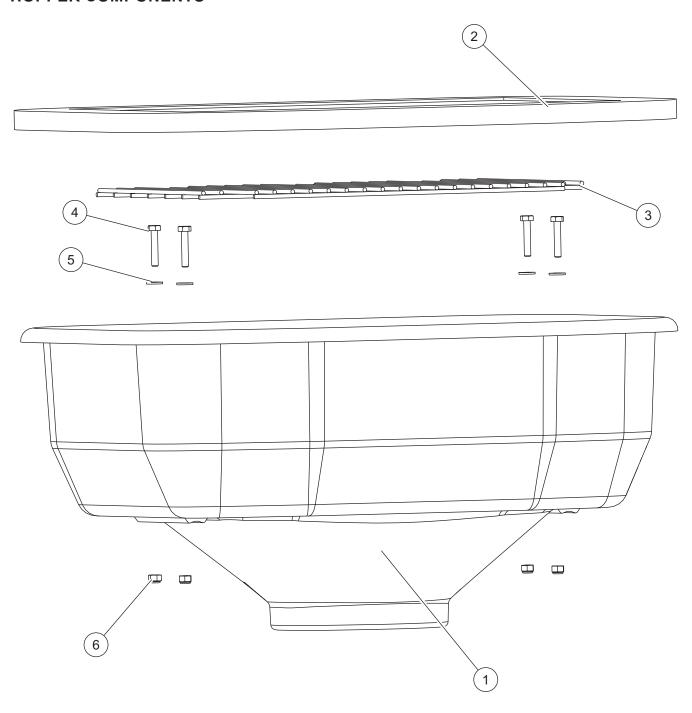
January 1, 2021 Lit. No. 43578, Rev. 03



85101 Spreader Components WB-100B Walk-Behind Broadcast Spreader Parts List

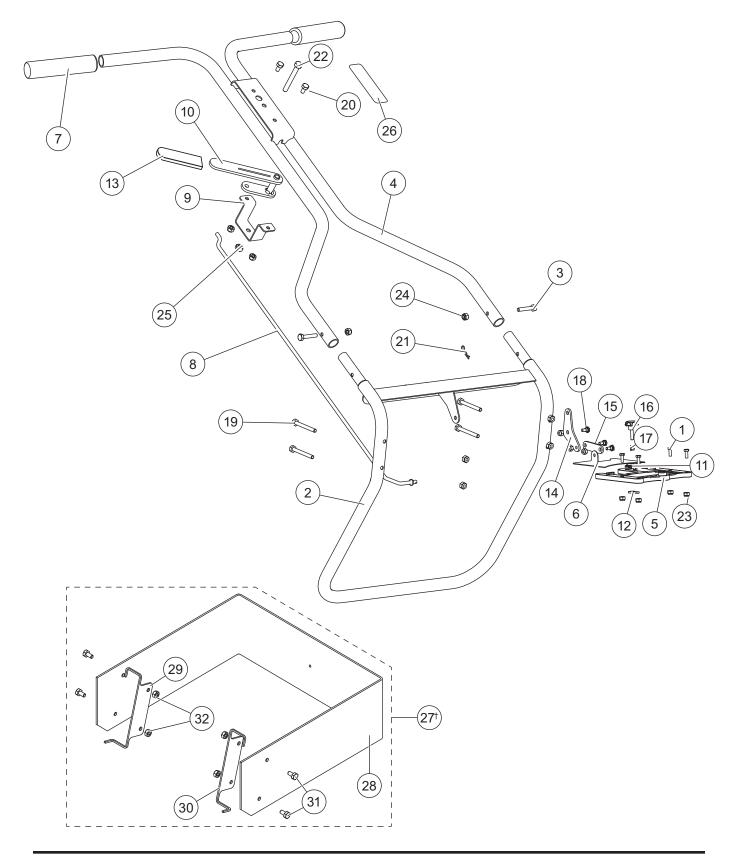
This Parts List is for WESTERN® WB-100B walk-behind broadcast spreaders with serial numbers 0000 and higher.

HOPPER COMPONENTS



Hopper Components								
Item	Part	Qty	Description	Item	Part	Qty	Description	
1	50975	1	Hopper, WB-100B Red	4	50911	4	1/4-20 x 1-3/8 Hex Cap Screw SS	
2	50959	1	Hopper Cover, WB-100B	5	50969	4	1/4 Flat Washer SS	
3	50961	1	Top Screen, WB-100B	6	50970	4	1/4-20 Hex Locknut Waxed SS	
	SS = Stainless Steel							

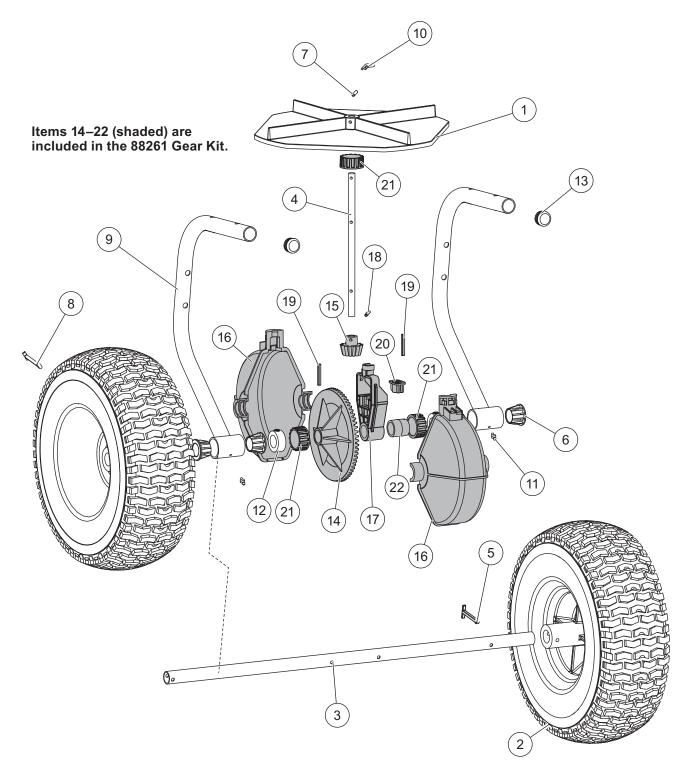
MAIN FRAME ASSEMBLY



	Main Frame Assembly								
Item	Part	Qty	Description	Item	Part	Qty	Description		
1	50908	4	#10-32 x 5/8 Hex Cap Screw SS	15	50942	1	Gate Link		
2	50909	1	Frame Stand	16	50943	1	Knob WB-100B		
3	50911	2	1/4-20 x 1-3/8 Hex Cap Screw SS	17	50944	1	0.279 x 0.030 x 0.355 Spring SS		
4	50912	1	Push Spreader Handle	18	50945	3	Pivot Bolt SS		
5	50913	1	Gate Track	19	50948	4	1/4-20 x 2-1/4 Hex Cap Screw SS		
6	50914	1	Gate Slide WB-100B	20	50949	2	1/4-20 x 1/2 Hex Cap Screw SS		
7	50917	2	Handle Grip	21	50953	1	0.0585 x 1-1/8 Hairpin Cotter SS		
8	50918	1	Gate Actuator Rod	22	50956	1	5/16-18 x 2-1/2 Hex Cap Screw SS		
9	50936	1	Gate Handle Bracket	23	50958	7	#10-32 Locknut, Waxed SS		
10	50937	1	Gate Handle	24	50970	8	1/4-20 Hex Locknut, Waxed SS		
11	50938	1	Gate Adjustment Stop	25	50971	1	5/16-18 Hex Locknut, Waxed SS		
12	50939	1	#10-32 Weld Nut	26	50972	1	Label, Open/Close		
13	50940	1	Handle Cover	27 [†]	50978	1	Poly Deflector Kit		
14	50941	1	Gate Cam	ns	69813	1	Label, Serial Number		
Item 2	Item 27 [†] 50978 Poly Deflect					t			
28		1	Deflector	31		4	1/4-20 x 1/2 Button Head Cap Screw SS		
29		1	Left-Hand Hanger	32		4	1/4-20 Serrated Flange Nut		
30		1	Right-Hand Hanger						
			ns = not shown				SS = Stainless Steel		

[†] Accessory only.

AXLE ASSEMBLY



Axle Assembly								
Item	Part	Qty	Description	Item	Part	Qty	Description	
1	88271	1	12" Spinner, Poly	8	50957	1	3/16 x 1-1/2 Cotter Pin SS	
2	D5971	2	13 x 5 Wheel	9	50962	2	Hopper Frame Leg	
3	50915	1	3/4 x 24.3 Axle	10	50963	1	Stir Wire	
4	50916	1	3/8 x 8-1/2 Spinner Shaft	11	50964	2	Grease Fitting Straight	
5	50933	1	3/16 x 2 Cotter Pin SS	12	50965	2	Shaft Collar	
6	50935	4	Wheel Bushing Nylon	13	50966	2	Tube Cap	
7	50947	1	5/32 x 1 Spring Pin	ns	88261	1	Gear Kit	
88261 Gear Kit								
14		1	5-1/2 Bevel Gear	19		2	3/16 x 1-1/4 Spring Pin	
15		1	1-1/2 Bevel Gear	20		1	Spinner Shaft Support	
16		2	Gear Cover	21		3	Lock Ring	
17		1	Gear Support	22		1	Axle Spacer	
18		1	5/32 x 3/4 Spring Pin					
	ns = not shown				SS = Stainless Steel			



Printed in U.S.A.

Lit. No. 43578, Rev. 03 8 January 1, 2021